KHSAA Basketball - Game Box Score Jeffersontown Chargers vs. Apollo Eagles

Date: 03/18/2006 Time: 8:14 pm Site: Rupp Arena-Lexington, KY Attendance: 16,263

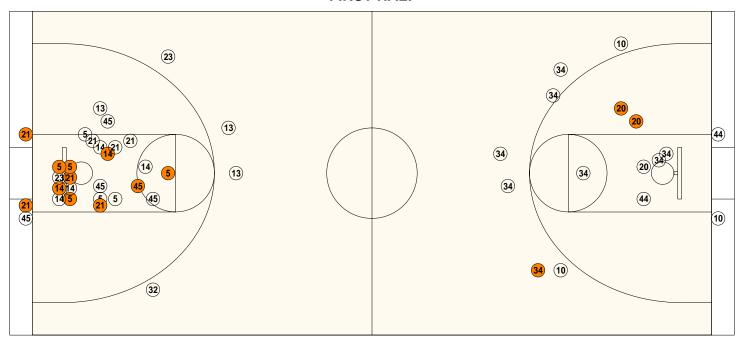
					Visi	tors: Apollo	Eagles							
Name	Р	FG	3 Pt	FT	PTS	ORB	DRB	TR	PF	AST	то	BS	ST	MIN
Logan Robbin	S	0/0	0/0	0/0	0	0	0	0	0	0	0	0	0	4:20
* Jake Wells		2/10	1/6	1/1	6	0	0	0	4	0	2	0	0	29:37
Colby Murphy		0/0	0/0	0/0	0	0	0	0	1	0	0	0	0	0:39
Nate Jackson		0/0	0/0	0/0	0	0	0	0	1	0	0	0	0	0:31
Terrance Johr	nson	1/2	0/0	0/0	2	1	0	1	0	1	0	0	0	9:02
* Doug Dentor	า	3/7	1/2	3/4	10	1	0	1	5	0	5	0	0	24:22
Carlos Alas		0/0	0/0	0/0	0	0	0	0	0	0	0	0	0	0:09
Brandon McM	ichael	1/1	1/1	0/0	3	0	0	0	0	0	0	0	0	0:39
* Brad Morris		0/0	0/0	0/0	0	0	0	0	2	0	1	0	1	23:42
Michael Pope		0/0	0/0	0/0	0	0	0	0	0	0	0	0	0	0:08
* Tyler Brown		6/17	1/9	9/10	22	2	5	7	1	2	2	0	1	26:42
Justin Little		0/1	0/0	0/0	0	1	2	3	5	0	3	0	0	14:19
* Ben Duvall		0/2	0/0	2/4	2	1	3	4	0	0	3	0	1	24:32
Jacob Sims		1/1	1/1	0/2	3	0	0	0	0	0	0	0	0	0:39
Jeff Davis		0/0	0/0	0/0	0	0	0	0	0	1	0	0	0	0:39
Team		0,0	0, 0	0,0	ŭ	4	0	4	ŭ	•	ŭ	· ·	Ū	0.00
Totals		14/41	5/19	15/21	48	10	10	20	19	4	16	0	3	160
	Total FG	1st Half				2nd Half	11/25	44.0%		ame	14/41	34.1%	•	.00
	3 PT FG	1st Half				2nd Half	4/12	33.3%	_	ame	5/19	26.3%		
	Free Throws	1st Half				2nd Half	7/9	77.8%		ame	15/21	71.4%		
	1100 11110110	Tot Hair	O,						0.	41110	10/21	7 11.170		
	_					leffersontov	_							
Name	. Р	FG	3 Pt	FT	PTS		DRB	TR	PF	AST		BS	ST	MIN
Rodney Trowe		0/0	0/0	0/0	0	0	0	0	0	0	0	0	0	0:39
Takorey McInt		0/0	0/0	2/2	2	0	0	0	0	0	0	0	0	0:31
* Ceedrick Wa	ire	5/10	0/1	9/13	19	9	2	11	2	2	2	0	0	26:36
Dallas Hardin		0/0	0/0	1/2	1	0	0	0	1	0	0	0	0	0:39
* Nick Gagel		0/4	0/3	0/0	0	1	3	4	1	0	3	0	0	26:16
* Thomas Cole		8/16	0/0	4/4	20	6	4	10	2	0	2	5	3	30:23
* Rashad Base	ey	4/7	0/0	2/2	10	2	3	5	4	0	3	0	1	15:00
Dean Pierrot		0/0	0/0	0/0	0	0	0	0	0	0	0	0	0	0:18
Buddie Rice		0/3	0/1	4/4	4	1	3	4	3	0	1	0	0	22:32
Don Richardso		0/1	0/1	0/0	0	0	0	0	2	1	1	0	0	11:56
Brandon Caso	n	0/0	0/0	0/0	0	0	0	0	0	0	0	0	0	DNP
* Dale Easley		2/8	0/1	1/1	5	1	3	4	2	1	2	0	1	24:28
Jordan Reves		0/0	0/0	0/0	0	0	0	0	0	0	0	0	0	0:21
Dee Stanton		0/0	0/0	0/0	0	0	0	0	0	0	0	0	0	0:21
Team						1	1	2						
Totals		19/49	0/7	23/28	61	21	19	40	17	4	14	5	5	160
	Total FG	1st Half	11/	31 35	.5%	2nd Half	8/18	44.4%	G G	ame	19/49	38.8%		
	3 PT FG	1st Half	0/4		00%	2nd Half	0/3	0.00%		ame	0/7	0.00%		
	Free Throws	1st Half	2/3	66	.7%	2nd Half	21/25	84.0%	G G	ame	23/28	82.1%		
		APO	Jtov	vn			APO	Jtown				APO Jtown		
	Free Throw Pts	15	23		Points		15	0	Pts/Po	ossessi		0.84 1.11		
	Pts off Turnovers	10	23	3 2nd	Chanc	e Points	6		Pts of	f Bench		8 7		
	Total Rebounds	20	40		n Reb		4	2		Ball Re		5 3		
	Off Rebound %	34.5	67		Rebou	nd %	32.3			Rebour		33.3 66.7		
	3Pt Efficiency	-1.0	-30	.2 Def.	Stops		24	35	Pts/Sh	not	(0.94 0.97		
	Technical Fouls	APO		Non										
		Jtown	_	Non										
	Officials	Tony G	ray, Te	rry Coldi	ron, J	ames Blank	enship							
					Qtr 1	Qtr 2 Qtr 3	Qtr 4 OT	1 OT 2 OT	3 OT 4	4 Total				
							1	1 - 1						

	Qtr 1	Qtr 2	Qtr 3	Qtr 4	OT 1	OT 2	OT 3	OT 4	Total
Apollo Eagles	4	11	13	20	0	0	0	0	48
Jeffersontown Chargers	13	11	10	27	0	0	0	0	61

Largest Lead Jtown 58 APO 42 (16 pts) Lead Changes 0 Number of Ties 0

Comments: None

FIRST HALF



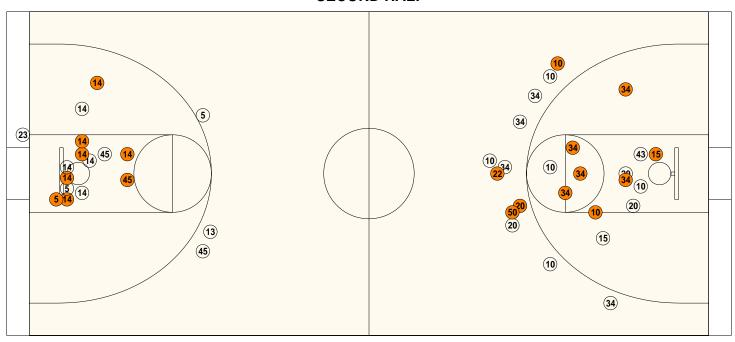
Jeffersontown

Pts Pts **Shooting** 2FG 11/27 (40.7%) 22 Pts/Shot 0.75 3FG 0/4 (0.00%) 2nd Eff Pts 0 14 TFG 11/31 (35.5%) Pts off TO's 13 FT 2/3 (66.7%) 3Pt Eff -27.2 Scoring Distribution: 2FG 91.7% 3FG 0.0% FT 8.3%

Apollo

Shooting Pts Pts 2FG 2/9 (22.2%) Pts/Shot 0.68 3FG 1/7 (14.3%) 3 2nd Eff Pts 3 TFG 3/16 (18.8%) 3 Pts off TO's FT 8/12 (66.7%) 8 3Pt Eff -0.5 Scoring Distribution: 2FG 26.7% 3FG 20.0% FT 53.3%

SECOND HALF



Jeffersontown

2FG 8/15 (53.3%) 16s Pts/Shot 1.23 3FG 0/3 (0.00%) 0 2nd Eff Pts 13 TFG 8/18 (44.4%) Pts off TO's 10 FT 21/25 (84.0%) 21 3Pt Eff -35.6 Scoring Distribution: 2FG 43.2% 3FG 0.0% FT 56.8%

Apollo

 2FG 7/13 (53.8%)
 14s Pts/Shot
 1.14

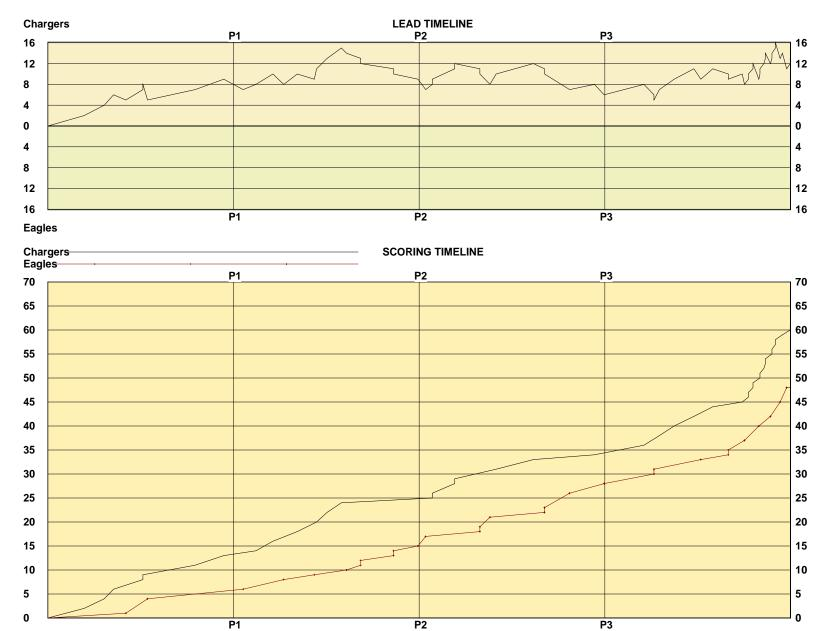
 3FG 4/12 (33.3%)
 12 2nd Eff Pts
 3

 TFG 11/25 (44.0%)
 Pts off TO's
 7

 FT 7/9 (77.8%)
 7 3Pt Eff
 -2.6

 Scoring Distribution: 2FG 42.4%
 3FG 36.4%
 FT 21.2%

KHSAA Basketball - Scoring Timeline Report
Jeffersontown Chargers vs. Apollo Eagles
DATE: 03/18/2006 TIME: 8:14 pm SITE: Rupp Arena-Lexington, KY



Largest Lead Jtown 58 APO 42 (16 pts) Lead Changes 0 Number of Ties 0

KHSAA Basketball - Play by Play Report - Scoring Only (pg 1)

Jeffersontown Chargers vs. Apollo Eagles
Date: 03/18/2006 Time: 8:14 pm Site: Rupp Arena-Lexington, KY Attendance: 16,263

Name	Action	Action	Score	C	lock	Diff	Name	Action	Action
C Ware	Putback Made		2-0	1	6:26	+2 (L1)			
R Basey	Putback Made		4-0	1	5:34	+4			
R Basey	Layup Made		6-0	1	5:10	_			
			6-1	1	4:38	-	D Denton	FT Made	
C Ware	Putback Made		8-1	1	3:54				
C Ware	FT Made		9-1	1	3:54	-	D Denton	Personal Foul	
			9-4	1	3:42	_	T Brown	3Pt Made	
C Ware	FG Made		11-4	1	1:39				
T Coleman	Putback Made		13-4	1	0:25	+9			
		End of Period	d Summary	Ch	argers	13 Eag	les 4		
	jest Lead: Chargers							Lead Changes: 1	
Lead	in Period: Chargers			_			Lead	Changes: 0 Ties:	
	2 for 0 opp				rnover	_		5 for 9 oppo	ots
	8 for 9 p				Chanc			1 for 0 pts	.,
	6/18 for 33				Id Goal			1/7 for 14.3	
	1/1 for 10	0 %		Free	e Throv	vs		1/2 for 50.0	%
			13-6	2	7:35	+7	D Denton	FG Made	
C Ware	FT Made		14-6	2	7:02				
C Ware	Putback Made		16-6	2	6:18	+10			
			16-8	2	5:50	+8	D Denton	FG Made	
T Coleman	FG Made	D Richardson Assist	18-8	2	5:15	+10			
T Coleman	Personal Foul		18-9	2	4:31	+9	B Duvall	FT Made	
R Basey	Layup Made		20-9	2	4:25	+11			
D Easley	FG Made		22-9	2	3:58	+13			
R Basey	FG Made		24-9	2	3:21	+15			
			24-10	2	3:08	+14	B Duvall	FT Made	
			24-11	2	2:31	+13	T Brown	FT Made	
			24-12	2		+12	T Brown	FT Made	
			24-13	2		+11	T Brown	FT Made	
			24-14	2		+10	T Brown	FT Made	
D Richardson	Personal Foul		24-15	2	0:03	+9	T Brown	FT Made	
		End of Period	l Summary	Cha	argers :	24 Eagl	es 15		
Large	est Lead: Chargers 2		•		•	•		Lead Changes: 1	Ties: 0
Lead	in Period: Chargers	24 Eagles 9 (15 pts)					Lead	Changes: 0 Ties:	0 (this period)
	4 for 3 opp	o pts		Tu	rnover	S		4 for 4 oppo	ots
	5 for 5 p	ts			Chanc			4 for 3 pts	
	5/13 for 38	.5 %		Fie	Id Goal	ls		2/9 for 22.2	%
	1/2 for 50.	0 %		Free	e Throv	vs		7/10 for 70.0	%
			24-17	3	7:43	+7	T Brown	FG Made	
C Ware	FT Made		25-17	3	7:46		B Morris	Personal Foul	
C Ware	FT Made		26-17	3	7:26	_	2 11101110	. oroonari our	
D Easley	FG Made		28-17	3	6:28	_			
D Easley	FT Made		29-17	3		+12	B Morris	Personal Foul	
B Dico	Porsonal Foul		20 10	2		111	T Prown	ET Made	

29-18

29-19

29-21

31-21

3

3

3

5:23 +11

5:23 +10

4:57 +8

4:41 +10

T Brown

T Brown

T Brown

FT Made

FT Made

FG Made

B Rice

T Coleman

Personal Foul

Putback Made

KHSAA Basketball - Play by Play Report - Scoring Only (pg 2)

Jeffersontown Chargers vs. Apollo Eagles Date: 03/18/2006 Time: 8:14 pm Site: Rupp Arena-Lexington, KY Attendance: 16,263

Action Action Clock Diff Name Action Action Name Score T Coleman FG Made C Ware Assist 33-21 3:05 + 122:36 +11 FT Made 33-22 3 T Brown 33-23 3 2:36 +10 T Brown FT Made 33-26 3 1:31 +7 D Denton 3Pt Made T Johnson Assist C Ware FT Made 3 0:27 +8 34-26 34-28 3 0:02 +6 T Brown FG Made

	st Lead: Chargers 24 Period: Chargers 29	Eagles 9 (15 pts)	eriod Sumn	nary	Charg	ers 34	4 Eagles 28	Lead Changes: ² Lead Changes: 0 Ties		
	5 for 5 oppo p 3 for 7 pts 3/8 for 37.5 % 4/5 for 80.0 %	2	nd C Field	overs hances Goals Throws	i		4 for 4 oppo pts 3 for 3 pts 4/10 for 40.0 % 4/4 for 100 %			
T Coleman	Putback Made		36-28	4	6:19					
			36-30	4	5:53	_	J Wells	FG Made		
D Easley	Personal Foul		36-31	4	5:53		J Wells	FT Made		
T Coleman	FG Made		38-31	4	5:39					
T Coleman	FG Made	C Ware Assist	40-31	4	5:01	-				
C Ware	Putback Made		42-31	4	4:10					
			42-33	4	3:52	_	T Brown	FG Made		
T Coleman	FG Made	D Easley Assist	44-33	4	3:21					
T Coleman	Personal Foul		44-34	4	2:41			FT Made		
			44-35	4	2:41		D Denton	FT Made		
C Ware	FT Made		45-35	4	2:05					
			45-37	4	1:59		T Brown	FG Made		
C Ware	FT Made		46-37	4	1:49	-				
C Ware	FT Made		47-37	4	1:49	_				
T Coleman	FT Made		48-37	4	1:37					
T Coleman	FT Made		49-37	4	1:37		1347 11	00.14	TD 4 1.	
	ET 14 1		49-40	4	1:22	_	J Wells	3Pt Made	T Brown Assist	
R Basey	FT Made		50-40	4	1:19	_				
R Basey	FT Made		51-40	4	1:19					
C Ware	FT Made		52-40	4	1:09		1.1.200	D		
B Rice	FT Made		53-40	4		_	J Little	Personal Foul		
B Rice	FT Made		54-40	4	1:05		T -	CO Mada	T D A : - t	
T Calara ar	ET Mada		54-42	4	0:52		T Johnson	FG Made	T Brown Assist	
T Coleman	FT Made FT Made		55-42 56-42	4		_				
T Coleman B Rice	FT Made FT Made		56-42 57-42	4 4	0:48 0:39					
			-	-		_				
B Rice	FT Made		58-42 58-45	4	0:39	_	J Sims	3Pt Made		
D Hardin	FT Made		58-45 59-45	4 4	0:27	_	J SIIIIS	3Pt Made		
D Halulli	r i iviaue		59-45 59-48	4	_	+14	B McMichae	el 3Pt Made	J Davis Assist	
T Mointach	FT Made		59-48 60-48	4				Personal Foul	J Davis Assist	
T MoIntosh	FT Made		64 49	4		+12	C Murphy	reisonai roul		

End of Period Summary Chargers 61 Eagles 48

0:01 +13

4

61-48

Largest Lead: Chargers 58 Eagles 42 (16 pts) Lead in Period: Chargers 58 Eagles 42 (16 pts) 3 for 2 oppo pts

FT Made

T McIntosh

Turnovers

Lead Changes: 1 Ties: 0 Lead Changes: 0 Ties: 0 (this period) 3 for 6 oppo pts

03/18/2006 8:14 pm

Rupp Arena

	Eagles vs Jeffersontown		ers				3/18/20 Final E								pp Are xington			
No.	Apollo Eagles	Tota	al FG	3-р	oint	Free	throw	R	ebound	ds	F	TP		Α	то	BLK	STL	MIN
140.	Apollo Lagles	FG	FGA	FG	FGA	FT	FTA	Off	Def	Tot					10	DLK	312	IVIII
5	Logan Robbins	0	0	0	0	0	0	0	0	0	0	0		0	0	0	0	4:20
10	Jake Wells	2	10	1	6	1	1	0	0	0	4	6		0	2	0	0	29:3
12	Colby Murphy	0	0	0	0	0	0	0	0	0	1	0		0	0	0	0	0:39
14	Nate Jackson	0	0	0	0	0	0	0	0	0	1	0		0	0	0	0	0:31
15	Terrance Johnson	1	2	0	0	0	0	1	0	1	0	2		1	0	0	0	9:02
34	Tyler Brown	6	17	1	9	9	10	2	5	7	1	22		2	2	0	1	26:42
44	Ben Duvall	0	2	0	0	2	4	1	3	4	0	2		0	3	0	1	24:32
20	Doug Denton	3	7	1	2	3	4	1	0	1	5	10		0	5	0	0	24:22
23	Brad Morris	0	0	0	0	0	0	0	0	0	2	0		0	1	0	1	23:42
43	Justin Little	0	1	0	0	0	0	1	2	3	5	0		0	3	0	0	14:19
22	Brandon McMichael	1	1	1	1	0	0	0	0	0	0	3		0	0	0	0	0:39
50	Jacob Sims	1	1	1	1	0	2	0	0	0	0	3		0	0	0	0	0:39
32	Jeff Davis	0	0	0	0	0	0	0	0	0	0	0		1	0	0	0	0:39
21	Carlos Alas	0	0	0	0	0	0	0	0	0	0	0		0	0	0	0	0:09
33	Michael Pope	0	0	0	0	0	0	0	0	0	0	0		0	0	0	0	0:08
	Team (Included in Totals	s)				•		4	0	4					0			
	Totals	14	41	5	19	15	21	10	10	20	19	48		4	16	0	3	160
	Total FO 3Pt FG% FT%:	6: 1st 1st		- 7 (1 ² - 12 (6	1.3%) (2nd 2nd	half 11 half 4 half 7 throw	- 12 (3; - 9 (77.	3.3%) (Gan Gan	ne 5-	- 41 (3 19 (26 - 21 (7	.3%)	Dead rebou 5				
No.	Jeffersontown Chargers	FG	FGA	FG	FGA	FT	FTA	Off	Def	Tot	F	TP		Α	то	BLK	STL	MIN
2	Rodney Trowel	0	0	0	0	0	0	0	0	0	0	0	_	0	0	0	0	0:39
4	Takorey McIntosh	0	0	0	0	2	2	0	0	0	0	2		0	0	0	0	0:33
5	Ceedrick Ware	5	10	0	1	9	13	9	2	11	2	19	1	2	2	0	0	26:36
10	Dallas Hardin	0	0	0	0	1	2	0	0	0	1	1	1	0	0	0	0	0:39
13	Nick Gagel	0	4	0	3	0	0	1	3	4	1	0		0	3	0	0	26:16
14	Thomas Coleman	8	16	0	0	4	4	6	4	10	2	20	-	0	2	5	3	30:23
45	Dale Easley	2	8	0	1	1	1	1	3	4	2	5		1	2	0	1	24:28
23	Buddie Rice	0	3	0	1	4	4	1	3	4	3	4	-	0	1	0	0	22:32
21	Rashad Basey	4	7	0	0	2	2	2	3	5	4	10	-	0	3	0	1	15:00
32	Don Richardson	0	1	0	1	0	0	0	0	0	2	0		1	1	0	0	11:56
55	Jordan Reves	0	0	0	0	0	0	0	0	0	0	0	-	0	0	0	0	0:21
12	Dee Stanton	0	0	0	0	0	0	0	0	0	0	0	1	0	0	0	0	0:21
22	Dean Pierrot	0	0	0	0	0	0	0	0	0	0	0	1	0	0	0	0	0:21
44	Brandon Cason	0	0	0	0	0	0	0	0	0	0	0	1	0	0	0	0	DNP
		_						1	1	2	"		-		0	"		DIAL
	Team (Included in Totals	S)						1	1	2					0			

2nd half 8 - 18 (44.4%) Total FG%:1st half 11 - 31 (35.5%) Game 19 - 49 (38.8%) Deadball 3Pt FG%: 1st half 0 - 4 (0.00%) FT%: 1st half 2 - 3 (66.7%) 2nd half 0 - 3 (0.00%)
2nd half 21 - 25 (84.0%)
Game 0 - 7 (0.00%)
2nd half 21 - 25 (84.0%)
Game 23 - 28 (82.1%) rebounds 3

21

19

40

17

28

Technical Fouls: None Attendance: 16,263

Totals

Officials: Tony Gray, Terry Coldiron, James Blankenship

19

49

0

7

23

Score by Period	1st	2nd	3rd	4th	Final	Record	Overall	Conf
Apollo Eagles	4	11	13	20	48	Eagles		
Jeffersontown Chargers	13	11	10	27	61	Chargers		

61

14

160

C	hargers	Eagles	S	C	Chargers Eagle				
Points off Turnovers	23	10		Second Effort Points	27	6	Bench Points	7	8
Points in the Paint	28	6		3 Point Points	0	15	Free Throw Points	s 23	15
3pt Efficiency	-30.2	-1.0		Points/Shot	0.97	0.94	Defensive Stops	35	24
Largest Lead	58	42	(16 pts)	Lead Changes	0		Number of Ties	0	